

ONE-PIECE CHECK VALVES SOCV SERIES



Features

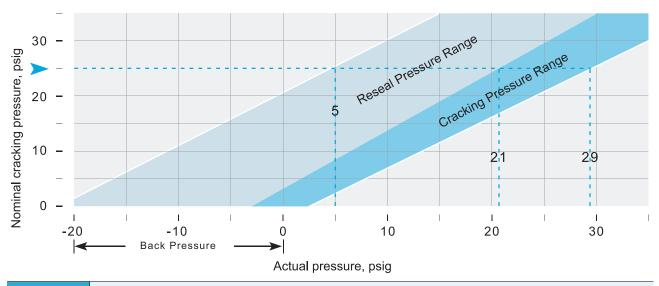
- One-piece Body
- Working pressure up to 3000 psig (206bar)
- Temperature rating up to 375°F (190°C) with viton seal standard.
- Cracking pressure fixed from 1/3 to 25psig (0.02 to 1.7 bar)
- NPT and ISO pipe end connections
- 316 stainless steel and brass materials
- Each and every valve is tested at the factory.

Technical Data

Nominal Cracking Pressure	1/3, 1, 10 and 25psig (0.02, 0.06, 0.68,1.7bar)		
Maximum Working Pressure at 70 °F (20 °C)	3000psig (206bar)		
Maximum Back Pressure at 70 °F (20°C)	3000psig (206bar)		
Flow Coefficient (Cv)	SOCV1 / SOCV2 : 0.35		
	SOCV3 / SOCV4 : 1.20		
	VITON O-ring : -10°F to 375°F (-23°C to 190°C)		
Temperature Rating	NBR O-ring : -10 °F to 250 °F (-23 °C to 121 °C)		
	(add "N" to the end of ordering number)		

Cracking Pressure and Reseal Pressure

SOCV Series Valves with nominal cracking pressure of 20 psig (1.3 bar) or lower may requir back pressure to reseal bubble-tight.



Testing

All valves are factory tested for cracking pressure and reseal performance.

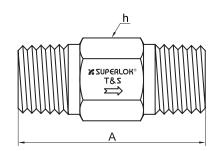


www.mako-products.net





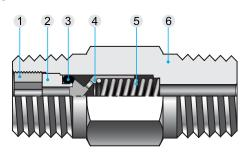
Table of Dimensions



Order I	Number	End Connection		A	h Hex
Series	Part No.	Inlet	Outlet	A	mm (in.)
000)/4	M-4N	1/4 Male NPT	1/4 Male NPT	41.2	14.29 (9/16)
SOCV1	M-4R	1/4 Male ISO	1/4 Male ISO	41.2	
	F-4N	1/4 Female NPT	1/4 Female NPT	61.2	19.05 (3/4)
SOCV2	F-4R	1/4 Female ISO	1/4 Female ISO	64.5	
	MF-4N	1/4 Male NPT	1/4 Female NPT	44.5	
	FM-4N	1/4 Female NPT	1/4 Male NPT	58.2	
SOCV3	M-8N	1/2 Male NPT	1/2 Male NPT	57.9	22.22 (7/8)
SOCV4	F-8N	1/2 Female NPT	1/2 Female NPT	94.2	26.9 (1-1/16)
	MF-8N	1/2 Male NPT	1/2 Female NPT	71.9	20.9 (1-1/10)

All dimensions are for reference only, subject to change.

Materials of Construction



No.	Component	Valve Body Materials		
		Stainless steel	Brass	
1	Insert Lock Screw	316SS / A276	Brass	
2	Insert	316SS / A276	Brass	
3	O-Ring	VITON	NBR	
4	Poppet	316SS / A276 Brass		
5	Spring	SS304		
6	Body	316SS / A276	Brass	

Ordering information

 $\frac{\text{SOCV1}}{1}$ - $\frac{\text{M}}{2}$ - $\frac{4\text{N}}{3}$ - $\frac{1\text{P}}{4}$ - $\frac{\text{SS}}{5}$

1: Valve Series 2: End Connection Type 3: Connection Size

4 : Cracking Pressure Designator(1/3P: 1/3psig, 1P: 1psig, 10P: 10psig, 25P: 25psig)

5: Body Material Designator [SS: 316 stainless steel(standard), B: Brass]



www.mako-products.net





ONE-PIECE ADJUSTABLE CHECK VALVES SOACY SERIES



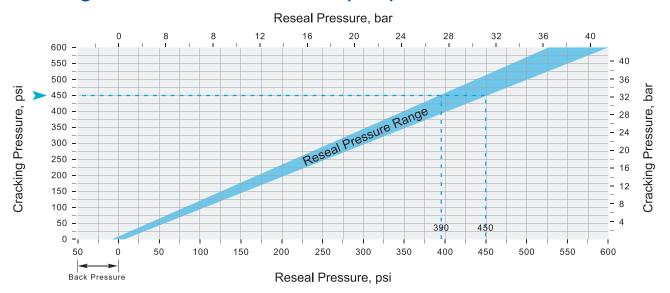
Features

- One-Piece body
- Working pressure up to 3000psig (206 bar)
- Cracking pressure adjustable from 3 to 600psig (0.2 to 41.3bar)
- NPT and ISO pipe end connections in 1/4 and 1/2 in. sizes
- 316 stainless steel and brass materials
- Each and every valve is tested at the factory.

Technical Data

Series	SOACV1 / SOACV2	SOACV3	
	3 to 50psi (0.2 to 3.4bar)		
Cracking Pressure Ranges	50 to 150psi (3.4 to 10.3bar)		
	150 to 350psi (10.3 to 24.1bar)		
	350 to 600psi (24.1 to 41.3bar)		
Working and Back Pressure at 70 °F (20 °C)	3000psig (206bar)		
Towns and us Dating	VITON O-Ring : -10°F to 375°F (-23°C to 190°C)		
Temperature Rating	NBR O-Ring :-10 °F to 250 °F (-23 °C to 121 °C)		
Flow Coefficient (Cv)	0.35	1.20	

Cracking and Reseal Pressure at 70°F (20°C)



Testing

All valves are factory tested for cracking pressure and reseal performance.

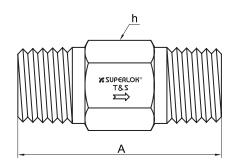


www.mako-products.net





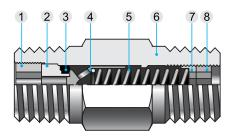
Table of Dimensions



Order Number		Fud Connections	A/m.m.)	h HEX
Series	Part No.	End Connections	A(mm)	mm (in.)
COAC)/4	M-4N	1/4 Male NPT	41.1	14.29 (9/16)
SOACV1	M-4R	1/4 Male ISO	41.1	14.29 (9/16)
SOACV2	F-4N	1/4 Female NPT	75.7	19.05 (3/4)
M-8N		1/2 Male NPT	65.0	22.22 (7/8)
SOACV3	M-8R	1/2 Male ISO	65.0	22.22 (7/8)

All dimensions are for reference only, subject to change.

Materials of Construction



NI.	Component	Valve Body Materials		
No.		Stainless steel	Brass	
1	Insert Lock Screw	316SS / A276	Brass	
2	Insert	316SS / A276	Brass	
3	O-Ring	VITON	NBR	
4	Poppet	316SS / A276	Brass	
5	Spring	SS304		
6	Body	316SS / A276	Brass	
7	Adjusting screw	316SS / A276	Brass	
8	Locking screw	316SS / A276	Brass	

Ordering information

1

1: Valve Series 2: End Connection Type 3: Connection Size

4 : Cracking Pressure Designator (A: 3~50 psi, B: 50~150 psi, C: 150~350 psi, D: 350~600psi)

5: Body Material Designator [SS: 316 stainless steel(standard), B: Brass]



www.mako-products.net

